#### **VLTOR SCOUT MOUNT**





Turns Handheld Flashlight Into Compact, Rail-Mounted Weaponlight

All-metal, low-profile mount converts a SureFire or similar handheld tactical flashlight into a compact weaponlight that gives you the versatility of weapon-mounted illumination without the expense of a separate light. Quick-detach design lets you remove the light from the gun and return it to handheld use in seconds. Triplefunction cross-bolt with large, easy-grasp thumbscrew tightens the mount around the light body to prevent slippage under recoil and clamps the mount to any MIL-STD 1913 Picatinny accessory rail. Also serves as a recoil lug to prevent unwanted movement of the mount on the rail. Retaining pin captures cross-bolt so it can't fall off when the mount is removed from the weapon. Models available to fit three flashlight body diameters, listed below. Off-set models let you position the light to the left, right, or below the rail, approximately 11/4" off-set from the centerline of the rail. SM-OCG - Dual thumbscrew cross-bolts ensure extra secure attachment to rail. SMQ-OCG adds an American Defense quick-release release lever for ultra-fast attachment and removal. Lever releases the mount only when you depress the release tab, and may be configured to swing to the front or the rear. Mount is adjustable to ensure a secure, no-slip fit on any Picatinny rail, including over- or under-sized commercial rails. SPECS: Aluminum, hardcoat anodized, matte black. Steel cross-bolt, black. **SM-E** fits lights with .810" to .826" O.D., including SureFire Executive series. SM-OCG off-set mount fits flashlights with 1.010" to 1.040" O.D., including Surefire G- and CK-series. SMQ-OCG quick-release offset mount accepts flashlights with .980" to 1.040" O.D., including SureFire G- and CK-series.

#100-003-714AS	SM-E Scout Mount, 3A33L99	\$ 33.99
#100-004-279AS	SM-OCG Off-Set Scout Mount,	
	<i>3A56N99</i>	56.99
#100-004-711AS	SMQ-OCG Off-Set Scout Mount,	
	3A80H99	80.99

#### SURFFIRE SF-123A LITHIUM BATTERIES

Always Have Spares So You're Never In The Dark

Direct replacements for CR-123A type batteries used in many weapon lights, hand-held lights and powered optics.



#152-000-023AS SF-123 Batteries, 2-Pak, 2E4N49 #749-003-691AS SF-123A Batteries, 12 Pak, 2E24A99.... 24.99

### **DURACELL® PROCELL® BATTERIES**



Economical bulk packs of Duracell alkaline batteries in sizes commonly-used by shooters for electronic muffs, flashlights, red dot sights, timers, and other electronic shooting accessories.

#100-010-675AS	AA Batteries, 24-Pak, 3F10C99	\$ 10.99
#100-010-676AS	AAA Batteries, 24-Pak, 3F9L99	9.99
#100-010-677AS	CR-123A Batteries, 6-Pak, 3F17M99	17.99
#100-010-679AS	<b>CR-2032 Batteries,</b> 6-Pak, <i>3F7N99</i>	7.99

## **MIDWEST INDUSTRIES**

## M14/M1A TACTICAL LIGHT MOUNT



Lightweight, Easy To Install Mount Provides A Rugged Platform For Your Lights & Accessories

When you're shooting in low light conditions, you want to be sure your light stays fastened securely to your rifle, especially with heavy-recoil M14 and M1A's. Lightweight construction keeps weapon balance changes to a minimum. Attaches firmly to the barrel and gas piston tube and allows you to mount lights, lasers, or accessories on the right or left hand side. Front of each Picatinny rail features a socket for a pushbutton QD sling swivel. Will not interfere with stock removal during field stripping and cleaning. No gunsmithing required.

SPECS: Aluminum, CNC machined from billet hard-coat anodized to Mil-Spec, black. Rail is 215/16" (7.5cm) long, 13/16" (2.1cm) wide. Allen wrenches

#100-002-327AS M14/M1A Tactical Light Mount, 2A61P32.....\$ **64.99** 

#### MESA TACTICAL REMINGTON/BENELLI TACTICAL BARREL/MAGAZINE CLAMP

Secures Extended Mag Tube & Mounts Accessories Up Front

Lightweight, aluminum clamp locks barrel and extended magazine tube together to form a rigid, rock-solid assembly. Can be used as a tactical light mount: install a 1" diameter light in one side of the clamp and



SPECS: 6061 T6 aluminum, mil-spec Type 3 hardcoat anodized, matte black. Clamp - 11/2" (3.8cm) long, 17/16" (3.5cm) wide, 15/8" (4.1cm) high. Rail - 2" (5.1cm) long. Includes mounting hardware. Fits Remington 870/1100/11-87 and Benelli M1/M2/M4/M1014, 12 gauge only.

#100-004-032AS Barrel/Mag Clamp, w/Rail, 5A79C74 .. \$ 83.99 #100-005-447AS Barrel/Mag Clamp, Only, 5A54L99... 54.99

### LITE MOUNT TECHNOLOGIES **3-RAIL PICATINNY SHOTGUN MOUNT**



Mounts Easily Under Barrel: **Accepts Picatinny Accessories** 

Rigid, aluminum, tri-rail mount lets you attach picatinny accessories such as lights, lasers, and other tactical equipment to your shotgun. Installs on the magazine tube without modifications to the gun, and

SATISFACTION GUARANTEED

**SINCE 1939** 

will hold up to three attachments. Low mounting point keeps lights and lasers in proper alignment with the shot pattern and prevents interference with iron sights. Secures with two 8/32" clamping screws. Models for most popular brands of tactical shotguns.

SPECS: 6061-T6 aluminum, matte black. 15/8" (4.2cm) long. 1" - Fits Winchester, Reminaton, and FN shotaun magazine tubes, 25mm - Fits Mossberg and Ithaca shotgun magazine tubes, 26mm - Fits Benelli and Franchi SPAZ shotgun magazine tubes.

#100-002-041AS	1" 3-Rail Shotgun Mount, 2Z49L39\$	54.99
#100-002-015AS	25mm 3-Rail Shotgun Mount,	
	2Z49C39	54.99
#100-002-052AS	26mm 3-Rail Shotgun Mount,	
	2Z49N39	54.99



### BROWNELLS **BVL-530 FLASHLIGHT**



Compact, Powerful, Adaptable, Durable - And Affordable

When we decided to design our own flashlight, we started with a list of "mission critical" features. We wanted a compact

light that fits comfortably in the hand, yet is super-bright, with an ultra-reliable, shockproof LED "emitter," rather than a traditional light bulb with a filament that's easily broken on impact or under recoil when mounted on a gun. We wanted a rugged, machined aluminum body that's 1" wide, so it'll fit a lot of popular gun mounts. and O-ring sealed to make it waterproof. The light had to run on two readily available CR-123A lithium batteries because so many law enforcement, military, and civilian shooters already have devices that use those. And we wanted to offer these lights at a really affordable price that says, "Hey, why not buy two?!" We think we've achieved all those goals (and then some!) with the Brownells Versatile Light. The BVL530's powerful CREE® XM-L2 LED emitter gives an astonishing 530 lumens maximum output, with Low (175 lumen) - brighter than "high" mode on a lot of other lights - and Ultra-Low (13 lumen) modes available. High mode can be set to steady-on or strobe. Change modes by hitting a simple sequence of "clicks" on the sealed rubber tailcap switch. All this power sticks around, too: you get up to 2.5 hours continuous output in High mode, and an amazing 9 hours in Low. Comes with accessories to help you customize your BVL530 to your needs: a spring-steel pocket clip and a free-spinning lanyard loop that rotates a full 360° so the lanyard (also included) won't get tangled. There's a silicone rubber ring that slides over the body to serve as a finger stop when employing the popular "syringe" grip technique. All of these items are easily installed and removed as you need them.

SPECS: 6061 T6 aluminum body 303 stainless steel "strike" bezel, matte black finish. 53/8" (13.6cm) OAL, 13/8" (3.5cm) maximum O.D. at bezel, 1" (2.5cm) O.D. body. 6 oz. (169q) wt. Output levels and run times: High (530 lumen), 2.5 hours; Low (175 lumen), 9 hours; Ultra-Low (13 lumen), 150 hours; Strobe (530 lumen), 7 hours. Runs on two CR-123A lithium batteries or one 18650 x1 Li-Ion rechargeable cell, not included.

#080-001-089AS Brownells BVL-530 Flashlight. 5C69A67.....\$ 79.99

#### **NM COLLECTOR GUN COLLECTOR SOFTWARE**

Catalog Your Entire Gun Collection On Your Computer

Keep track of every aspect of your gun collection with this database program conveniently loaded on a USB flash drive. Create detailed files on individual guns with model number, serial number, purchase date, purchase price, sale price, and appraised



tabase has a statistics feature that lets you track both the appraised and realized value of individual firearms, or your entire collection. Print hard copy reports and personalized gun tags, even customize the screen appearance, modify or add field headings, and add your own drop-down values. Runs off the USB drive, so it can be plugged into any computer, the program can also be permanently installed on one computer. Drive is built into a durable wooden carrying case with a handy rope lanyard. Free upgrades downloadable from Internet with purchase.

SPECS: Requires Java 6 run-time engine; compatible with Windows, Mac (OS 10.4 and above), and Linux operating systems.

#100-005-296AS Gun Collector Software, 2Z43N52....\$ 49.99

### Latest Edition

### **BLUE BOOK OF GUN VALUES**



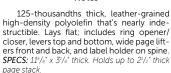
S.P. Fjestad. Over 2,500 pages. 6" x 9". Softbound. Complete quide includes over 30,000 accurate model descriptions, 180,000 prices, dates of manufacture, proof marks, and percentage value pricing for current and discontinued, domestic, foreign and military guns, major trademark antiques, and commemorative models. Color photo section clearly shows examples of various firearms in 0%-100% condition and explains the Photo Percentage Grading System (PPGS) to help you determine the accurate value of any firearm.

#117-000-020AS Blue Book of Gun Values 37th Edition, 



### BROWNELLS **GUNSMITHS DATA RING BINDER**

Super-Sized, Super-Tough For Instructions, Newsletters, Drawings & Notes





### 14th Edition **CARTRIDGES OF THE WORLD**



Frank C. Barnes, edited by W. Todd Woodard. 688 pages. 81/4" x 11". Softbound. Completely revised and much expanded edition of the definitive book on all kinds of cartridges-metallic, rimfire, centerfire, paper, new, old, rifle, shotgun, pistol, revolver, factory, wildcat—all the way back to the 1850s. Coverage new to this edition includes many new factory and wildcat listings, plus a 64-page full color section with articles by prominent gun writers. A must-read for anybody planning to build a rifle around a

wildcat cartridge. Over 1,500 photos.

#491-000-066AS Cartridges of the World, 1D23Q23.... \$ 27.99

#### **GUNSMITHING**

Roy F. Dunlap. 848 pages. 53/4" x 81/2". Hardbound, Reprint of a classic, one of the most complete and thorough works on gunsmithing ever written. Practical, useful and entertaining information on every phase of traditional gun work from selection of the stock blank on through to the metal engraving and bluing. Over 95 photos, plus 140 diagrams and illustrations, combined with detailed instructions provide a wealth of knowledge for both amateur and professional gunsmith



#825-000-002AS Gunsmithing, 8B37/03 ..... \$ 39.99

## GUNSMITHING WITH SIMPLE HAND TOOLS

Andrew Dubino. 205 pages. 5<sup>1</sup>/<sub>4</sub>" x 8<sup>1</sup>/<sub>2</sub>". Hardbound. 33 photographs. 46 illustrations. A wellwritten, straight-forward introduction to the basic hand tools used in repairing firearms, finetuning actions, and servicing shotgun and percussion locks. Advanced, in-depth discussions



on the art of hand polishing metal, home heat-treating, and professional hot bluing. Guides you through the steps required to build a black powder percussion lock, trigger guard, firing pin, springs, and numerous other small parts from scratch. Provides specs for metal temperature colors, abrasive grit sizes, drill bit fractional sizes, tap 6 die sizes, plus numerous machinist notes. Great reference source for the amateur and professional gunsmith alike.

#825-000-001AS Gunsmithing With Simple Hand Tools, 8821L00. . . . . . . . . . . . . . . . \$ 23.99



#### **PISTOLSMITHING**

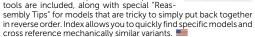
George C. Nonte Jr., 560 pgs. 6¹/z² x 9¹/z². Hardbound. Comprehensive, basic book on art of pistolsmithing. Covers wide variety of actions, firing systems, action feeding methods and curing common malfunctions. Divided into 30 chapters covering subjects such as: stiff cylinder rotation, double-action/single-action tuning and timing, rimfire revolver problems, making and repairing

parts, tuning semi- auto pistols for high performance, changing calibers, and an excellent troubleshooting reference chart that shows malfunction-cause-cure scenarios. A really fine book for the shop or serious handgunner doing any pistol work.


#825-010-000AS Pistolsmithing By Nonte, 8B29J48 . . \$ 34.99

# 3rd Edition GUN DIGEST® BOOK OF SHOTGUNS ASSEMBLY/DISASSEMBLY

Kevin Muramatsu. 656 pages. 8<sup>1</sup>/<sub>4</sub>" x 10<sup>7</sup>/<sub>8</sub>". Softbound. Both novices and experts will appreciate this comprehensive guide that simplifies the assembly and disassembly of 60 shotgun models and more than 250 variations. Easy-to-understand, step-by-step instructions are accompanied by over 2,100 detailed, black-and-white photographs – makes a great go-to source during routine cleaning, repair and maintenance. Explanations of preferred tools are included along with special "Reass-



#491-000-060AS Gun Digest Book of Shotguns, 1D23C19 \$24.99



## FIREARMS BLUING AND BROWNING

SHOTGUN

R.H. Angier. 155 pages. 5'/2" x 8'/2". Hardbound. A practical treatise covering the art of rust-type gun bluing. Some 300 formulae for various steels and processes with complete instructions, explaining how guns can be oxidized with solutions compounded at home. For the gunsmith or hobbyist.

#825-001-000AS Firearms Bluing & Browning, 8B18E72 . . \$ 19.99

#### JERRY KUHNHAUSEN SHOP MANUALS —

Detailed Manuals By A "Hands-On" Pro

Absolutely the best, most detailed books we've seen covering step-by-step disassembly/reassembly, repair, refinishing, rebuilding, tuning and customizing of popular revolvers and autos, rifles and shotguns. Jerry is a long-time gunsmith who's seen the problems and decided to do something about them. These books are written as teaching manuals and not only give you the 'how' but the 'why' as well. Since each book covers only one gun and its variations, you get specific information about specific repairs. Trouble-shooting charts list common problems, their causes and cures, and exploded view drawings show all the parts. Excellent photos throughout illustrate each step, plus the information is the most up-to-date available.

#### THE MAUSER BOLT ACTIONS - A SHOP MANUAL

Bolt Actions

224 pages. 6" x 9". Softbound. Covers all types and variations of Mauser bolt actions M91 thru M98. Step-by-step, easy to-understand instructions, hundreds of clear photos, illustrations and charts give proven, detailed information for making all types of repairs including sight work, headspace, action work, rebarreling, chambering, custom work and match-grade trigger modifications. Text includes model and parts identification, function and safety checks. correct disassembly/

reassembly procedure and complete list of recommended tools and supplies.

**#924-400-098AS** Mauser Manual, 4B33D55 ...... \$ **34.99** 

## THE REMINGTON 870 AND M1100/M11-87 SHOTGUNS - A SHOP MANUAL

226 pages. 6" x 9". Softbound. Step-by-step instructions for inspection, problem identification and, of course, how to fix these guns. Jerry covers the theory so you also know the why; tells you what tools are needed and makes sure you know where the pitfalls are. Filled with excellent photos, detailed, exploded view drawings and illustrated parts lists for discontinued models.

#924-500-870AS Remington Manual, 4B33M55...... \$ 34.9

#### THE S&W REVOLVER - A SHOP MANUAL

207 pages. 6" x 9". Softbound. Expanded 5th Edition of Jerry's classic. Since the lockwork is essentially the same on all Smiths, the information in this book applies to J, K, L and N frame guns, from pre-WWII models to current numbered models. Covers all the common problems from cracked frames to poor timing and excess endshake. Tells you how to do custom work like adding a crane locking ball and even goes through polishing and

locking ball and even goes through polishing and rebluing. Naturally, there are full, step-by-step disassembly instructions complete with "how-to-tell-what's damaged" info. Includes discussion of post-1997 MIM (metal injection molded) parts.

## THE U.S. .30 CALIBER GAS OPERATED SERVICE RIFLES A SHOP MANUAL , VOLUMES I & II

383 pages. 6" x 9". Softbound. Covers the U.S. M-1 Garand and M-14 service rifles and their commercial equivalents. Highly detailed with more than 1200 clear photographs and line drawings plus an easyto- read text. Step-by- step directions help you understand the rifles' function and repair. Covers all phases of inspection, critical dimensions, ammunition, sight work, stocking and much more. Complete accurizing and building match rifles information, too.



#924-600-002AS Kuhnhausen .30 Caliber Service Rifles, 4B44E99.....\$ 44.99

## THE U.S. .30 CALIBER GAS OPERATED CARBINES: A SHOP MANUAL

224 pages. 6" x 9". Softbound. 700+ photos, drawings and graphics, plus easy to read text, covers function and repair for military and civilian M-1 Carbines. Complete assembly/disassembly, inspection and troubleshooting with all inspection data taken from Ordnance, dimensional, inspection specifications. Step-by-step directions cover how to restore and improve the accuracy of the carbine

#924-601-001AS .30 Caliber M-1 Carbine, 4B33A55.. \$ 34.99

#### THE COLT DOUBLE-ACTION REVOLVERS

ASHOP MANUAL, VOL. I - 224 pages. 6" x 9". Softbound. Debunks the myths surrounding the D, E and I frame (Python, old model Trooper, Detective Special and other large frames with Python style lock work) by carefully explaining and simplifying the complex relationships between Cylinder Bolt, Rebound Lever and Hand. Numerous photos and illustrations make it simple to understand these Colts and eliminate the "fear" factor. Gives bench pre-checks to identify problems before disas-

sembly, then proceeds through disassembly, inspection, parts check, specific repairs, fitting new parts and reassembly.

**#924-200-001AS** Kuhnhausen Colt D, E, I Manual, Vol. I, 4B36P20 . . . . . . . . . . . . . . . . . \$ 37.99

A SHOP MANUAL, VOL. II - 156 pages. 6" x 9". Softbound. Covers the J (Mk III), V, and AA (King Cobra). Explains the theory, goes through bench checks, disassembly, parts repair/replacement and reassembly. Tho' these models are similar, not all the parts interchange and Jerry covers what will, and what won't. He also covers fine-tuning to get the most from the design. The information on hands (critical to proper timing) is worth the price of the book alone. Video not available.

#924-200-002AS Kuhnhausen Colt J, V, AA Manual, Vol. II, 4826P71 . . . . . . . . . . . . . \$ 27.99

## THE COLT SINGLE ACTION REVOLVERS A SHOP MANUAL, VOL. 1 & II

Jerry Kuhnhausen. 255 pages. 6" x 9". Softbound. 770 photos and line drawings combined with clear, descriptive text provide a step-by-step guide to parts fitting, action timing, repair and restoration. Covers 1st, 2nd and 3rd generation Colt's, most Italian reproductions plus, parts identification specific to .22 rimfire and Colt Cowboy models. Presents basic and advanced design,

safety systems and operating theory, detailed descriptions of bench function checks, cycle of operation, assembly/disassembly, parts inspection and critical component dimensional data.

#924-000-001AS Colt SAA Shop Manual, 4B36N20.....\$ 37.99

## THE RUGER SINGLE ACTION REVOLVERS A SHOP MANUAL, VOL. 1 & VOL. 11

255 pages. 6" x 9". Softbound. Covers, in detail, assembly/disassembly, accurizing, and customizing of Old Model and New Model Ruger, single action revolvers including Blackhawk, Super Blackhawk, Vaquero, and Single Six. Plus, supplemental data on the Old Army, Bearcat, and out of production models. 600+ illustrations, photos, exploded view drawings, and individual parts diagrams. Dis-

cusses the history and features of each revolver design, theory of operation, plus in-depth cartridge and chamber data. Contains a



ESTUD

## GUNSTOCK FINISHING & CHECKERING

#### Personal, Professional Instruction On Video By Joe Balickie. Learn By Watching, Doing, Watching Again

Master Stockmaker, Joe Balickie, shows you how he finishes a gunstock and completes a checkering pattern. Joe is extremely articulate and explains everything about these tough skills as he works. The production is thoroughly professional, done with the supervision and coordination of John Bivins, a superb craftsman, gun builder and writer in his own right, and has excellent camera angles and lighting, extensive close-ups, and tremendous information. The best part is that you can study a technique, try it yourself, study it again - and again - until you have it mastered! We are very - Very - impressed, and recommend both tapes highly. They're so good you get cramps as tho' you were actually doing the work! DVD format.

**GUNSTOCK FINISHING** - 60 minutes. Goes thru every step in getting the best possible finish on your stock. Includes: abrasives; maintaining sharp edges; filling grain; applying finish coats; sanding between coats; drying and more. *DVD format*.

#027-100-108AS Gunstock Finishing Video, 7B54Q41.. \$ 59.99

<u>GUNSTOCK CHECKERING</u> - 120 minute video. The best we have ever seen for hands-on, "how-it's-done" checkering instructions. Covers surface prep, pattern layout, tools needed and how to use them, making cuts, deepening lines, cutting borders, maintaining straight lines and so on. *DVD format*.

#### **CHECKERING**



S.L. Mays. 175 pages. 8¹/² x 11". Softcover. Over 250 color photographs. Concise, easy-to-follow guide provides the beginner with start-to-finish, step-by-step instructions through the process of checkering a wood stock. From choosing the correct tools to designing and cutting the pattern, the author reveals the closely guarded secrets of this lost art, which is well within the means of any capable quansmith.

complete parts section and step-by-step procedures for troubleshooting, repair, and inspection of each model. Also covers mechanical restorations and the safety aspects of each modification or repair.

#924-000-002AS Ruger SA Revolver Manual, 4B36G20.. \$ 37.99

## THE RUGER DOUBLE-ACTION REVOLVERS, A SHOP MANUAL, VOL. I

174 Pages, 6" x 9". Softbound. Covers virtually everything the pistolsmith needs to know about repairing or refitting the Speed, Security and Service Six Series revolvers. Section I includes disassembly, basic checks, parts identification, interior servicing and a time saving Trouble Shooting Guide. Section II discusses the finer points of advanced bench and shop techniques plus details of frame, barrel, crane, forcing cone, and cylinder work. A complete list of recommended tools is



given and includes parts diagrams for all three Six Series revolvers.

#924-300-001AS Kuhnhausen Ruger Six Series Manual, 4826C71 . . . . . . . . . . . . . . . . \$ 27.99

order on the web

brownells.com





- NEW RIGHT ARM FOR ANYONE WHO OWNS A GUN
- UNIQUE UNEQUALED AUTHENTIC
- NOTHING LIKE THE GUNSMITH KINKS SERIES HAS EVER BEEN DONE BEFORE -NOR CAN IT BE DUPLICATED
- A WEALTH OF FACTS & KNOW-HOW YOU CAN'T FIND IN ANY OTHER BOOK - NOT EVEN THE INTERNET!
- THE COMBINED KNOWLEDGE OF HUNDREDS THOUSANDS!! OF GUNSMITHS & **DEDICATED GUN LOVERS!**

Originally collected and squirreled away by Bob Brownell during 30 years association with the nation's best! Edited by Frank Brownell and published by popular demand of the professional gunsmith trade for their own in-shop use.

The wisdom of folks who know, who've done the work - Between the covers of each Gunsmith Kinks volume are the jewels and gems, the intimate trade secrets of the country's leading full- and part-time gunsmiths, writers and basic authorities - proving that no one individual can know all the answers. It's written in the language of the gun shop - so "gunsmithy" it even smells of bore cleaner.

FOR THE HUNTER - it is worth its weight in gold - just one of the many in-field "Service Kinks®" by someone who has already solved the problem could save your hunt!

FOR THE TARGET SHOOTER - Any of the numerous accuracy gimmicks by the men who build the winners could bring those extra points for you when the chips are down.

FOR THE HOBBYIST - A Mother Lode of ideas and suggestions 100 men couldn't live long enough to develop. You will revel in the many ways to handle those touchy jobs that can cost you hours of work or a ruined gun if you don't know the answer.

FOR THE MILLIONS OF GUN BUFFS - Here is how the gunsmiths do those wondrous jobs. Knowing is understanding and appreciating their great skill and unbelievable ingenuity. More than ever, you will wonder how they can do it so beautifully without charging more!

PLUS - PLUS! Especially written, detailed, illustrated "how-to" articles in such special fields as • The Art of the Master Metal Polisher • Basics of Engraving • Rust and Chemical Bluing • Tool Sharpening by the Masters • Barrel Turning and Chambering • Regular and Electric Checkering • Stock Designs • Many, many more.

AND all the jokes gunsmiths have laughed at over the years. Recipes for foods that have tickled their gullets, and cartoons that have tickled their bellies

#### IT'S ALL IN FOUR PACKED VOLUMES:

The Original Gunsmith Kinks - 504 pages with 609 separate subject headings and 317 detailed photographs, blueprints and drawings.

Kinks II - 504 pages with 719 separate subject headings and 252 detailed photographs and drawings.

Kinks III - 512 pages with 778 separate subject headings and 260 detailed photographs and drawings.

Kinks 4 - 552 pages with 706 Kinks®, instructions and stories, plus 332 drawings and photographs.

All four volumes have a deluxe, heavy-duty, Buckram-linen hard cover, and sewn binding.

#108-001-001AS Gunsmith Kinks®, 8K23F96	\$ 29.95
#108-001-002AS Gunsmith Kinks®, Vol. II, 8K23Q96.	29.95
#108-001-003AS Gunsmith Kinks®, Vol. III, 8K23/96	29.95
#108-000-001AS Gunsmith Kinks®, Vol. 4, 8K23G96	29.95
#108-000-002AS Kinks®, Kinks® II, Kinks® III, Kinks® 4 Set - SAVE!, 8K80N88	95.84

(Quantity prices available. Please call or write.)







MFFK

#### THE MAGNIFICENT CLASSIC THE ENGRAVING WORLD LOVES TO REFERENCE



THE ART OF ENGRAVING brings to the reader a complete, authoritative, imaginative and detailed introduction and training in the art of gun engraving. It sweeps aside the mystery that has surrounded engraving through the centuries, and it factually, simply and in layman's terms tells you how to engrave. The Art of Engraving does not assume you know anything about engraving. You start at the beginning by learning to draw scrolls and layouts, then cut practice plates until you are sure enough of your ability to actually proceed to designing a pattern, transferring it to a gun and cutting it into the steel. Whether you want to learn to engrave or simply wish to broaden your knowledge of the art to better judge the work of others (as you will learn to tell the good from the bad - and know why), this is the book for you.

Many gunsmiths, gun lovers, and craftsmen have the soul of an artist. This personal, creative urge can be easily directed into the highly renumerative field of oun engraving through the no-nonsense instructions and technical guidance in The Art of Engraving. Hundreds of original engravings, designs and layouts by the author (plus samples from other master engravers) to illustrate specific points and techniques.



208 pages. 8<sup>1</sup>/<sub>2</sub>" x 11". Over 1,378 photographs, drawings, designs, layouts and illustrations. Deluxe, hardbound cloth cover allows the book to lie flat when open so it can be used at the bench. High-quality, mattecoated paper available.

#### **CHECKERING & CARVING OF GUNSTOCKS**

Monty Kennedy. 244 pages. 81/2" x 11". Hardbound. Checkering & Carving Of Gunstocks meets the demand for a treatise covering this art of gunstock ornamentation. It is an extensive and specialized work of 244 text pages and some 300 technical illustrations that cover its subject fully from both utilitarian and decorative standpoints. Kennedy is a topflight professional gunstocker with several years of steady work at the checkering cradle. In addi-



tion to the author's own work, methods and tools used by such men as: Tom Shelhamer, Leonard Mews, John Hearn, Leighton Baker, Keith Stegall, Hal Hartley, Roy Dunlap and Lenard Brownell.

#825-003-000AS Checkering & Carving of Gunstocks, 8B32B45 ..... \$ **34.99**  3rd Edition

#### **GUN DIGEST BOOK OF RIMFIRE RIFLES** ASSEMBLY/DISASSEMBLY

Kevin Muramatsu. 575 pages.  $8\frac{1}{2}$ " x 11". Softbound. Gunsmith, firearms instructor, writer and editor Muramatsu gives detailed instructions, accompanied by more than 1800 photos, for the assembly and disassembly of 74 different rimfire rifles and 228 closely-related models in this updated 3rd edition. Specific "Reassembly Tips" presented for rifles with more complicated assembly procedures to help you avoid common pitfalls and increase vour success. Starts with the American Arms



ATI GSG-5 and ends with the Winchester Model 9422. Includes section on gunsmith's tools and tips on their usage. Great reference for the professional. Easy to follow for the novice.

#491-000-044AS Rimfire Rifles Assembly/Disassembly, 1D21l11....

### WEATHERBY®: THE MAN. THE GUN. THE LEGEND.



Grits Gresham and Tom Gresham. 290 pages. 7<sup>1</sup>/<sub>4</sub>" x 10<sup>1</sup>/<sub>4</sub>". Hardbound. A complete guide to Weatherby rifles with a detailed, concise history that begins with Roy Weatherby, the man who started it all. Well written, easy reading and packed with delightful trivia, this narrative is simply hard to put down. Includes a separate reference section that lists serial numbers, dates, and manufacturers from the early Southgate's and Sako rifles to all the variations of these classic guns, including FN's.

Sauer's, Howa's and the Athena shotguns. #108-008-001AS Weatherby: The Man. The Gun. The Legend., 8K13C52 ..... \$ 14.99

#### THE M14 COMPLETE ASSEMBLY GUIDE



Walt Kuleck and Clint McKee. 250 pages. 6" x 9" Softbound, A "must" for the M14 owner, the authors provide you with well-written text complemented with over 600 photos to guide you through every step required to maintain and perform match conditioning work on your M14/M1A. Topics include disassembly, reassembly, installing National Match rear sights, trigger tuning to National Match specifications, and a history of John Garand's contri-

butions to the rifle. Also covered are modern improvements and information you need to know in order to understand your rifle inside and out.

#261-000-006AS The M14 Complete Assembly Guide,

1F19B66.....\$ 21.99

SATISFACTION GUARANTEED **SINCE 1939** 

**BROWNELLS** PAGE 376

Office/Tech: 641-623-5401



#### **UPDATED & EXPANDED** 14th PRINTING

THE MOST COMPREHENSIVE, **AUTHORITATIVE, BOOK ON MAUSERS - INVALUABLE TO GUNSMITHS, COLLECTORS & GUN LOVERS ALIKE** 

This is the most complete, precise, authoritative and comprehensive work ever done on Mauser bolt rifles! It is packed with exhaustive data on each development, all specific characteristics, variations, models, innovations, modifications. Countries who made or bought Mausers and their changes and markings. Complete ammo data, ballistics, effectiveness and uses. How to identify details. "How-it-works" draw-

ings/pictures with step-by-step instructions. Foreign and contract rifles. Sporters including Oberndorf and foreign models. Experimental riffes. And, pictures - hundreds of beautifully photographed original rifles, many so rare they are not even in museums, but hidden in the finest private collections. Makes positive identification of valuable collectibles sure and easy. Saves bucks and embarrassment at gun shows and in the shop. If Mauser made it, designed or developed it - and it was a bolt rifle - it's in the book! And to know and understand Mauser rifles is to understand all bolt rifles . . . for this is the one they all copied.

372 pages. 8<sup>1</sup>/<sub>2</sub>" x 11". Deluxe hardbound cloth cover that is bound a special way to lie flat when open. Matte-finish, coated paper. Lavishly illustrated with over 672+ photos, drawings, exploded views, cutaways. Proof marks and Country marks are shown greatly enlarged for easy, positive identification of those marks on guns. Hundreds of charts, spec tables, data tables and symbols. Thoroughly cross-indexed not only by Model, but also by variations, Countries, accessories used and people in Mauser's history, and an exhaustive bibliography.

**#108-004-000AS** Mauser Bolt Rifles, 8K57B87 \$64.99 (Quantity prices available. Please call or write.)

#### MR. SINGLE SHOT'S **BOOK OF RIFLE PLANS**

Frank and Mark de Haas. 83 pages. 81/2" x 11". Softbound. Extremely detailed book filled with crisp, clear, cross-sectional drawings and step-by-step procedures for making four de Haasdesigned single shot actions. Featured are two Chicopee actions, designed for small cartridges and as first-rifle projects for the amateur gunsmith, plus Vault Lock Actions #1 and #2 which employ round breech blocks and many non-traditional features.

#248-101-003AS Single Shot Plans, 8D19M11......\$ 21.99

#### THE STARRETT BOOK FOR STUDENT MACHINISTS

George Morris. 160 pages. 4<sup>1</sup>/<sub>2</sub>" x 7". Softbound. Assists the student learning the fundamentals. Includes the tables and reference material most needed. Includes 200 diagrams, illustrations, reference tables: fully indexed. Chapters include: mechanical drawing. fitting, bench work, cutting speed, drilling, lathe operations, grinding, toolmaking, mechanics and more.

#827-532-180AS Starrett Book For Student Machinists, 

### THE M14 OWNER'S GUIDE & MATCH CONDITIONING INSTRUCTIONS

Scott A. Duff and John M. Miller. 180 pages. 6" x 9". Softbound. Covers history, major variations, gun function, disassembly/reassembley, parts nomenclature, choosing a used M14/M1A, and all the tricks military armorers use, including extremely detailed instructions on glass-bedding. Line drawings and photos illustrate key points.

#261-114-003AS M14 Owner's Guide & Match Conditioning Manual, 1F17P07..... \$ 19.99

### THE GUNSMITH MACHINIST -**BOOK TWO**



Steve Acker. 205 pages. 81/2"x11". Hardbound. The second collection of Steve's articles from Projects in Metal and Machinist's Workshop magazines. Divided into four sections: Rifle Projects, Pistol Projects, Techniques, and Machine Shop Aids. Covers sights, scope bases, muzzle brakes, bolt jewelling, recoil lugs, pistol frames, line boring, plus chamber casting, headspace gauges, stripped screw holes, cutting threads, machining faceplates, chamber reamers, even

making shop knives from files. Great addition to the first book. #926-000-003AS The Gunsmith Machinist II, 6B34K58 ... \$ 39.99

#### THE GUNSMITH MACHINIST

Steve Acker. 203 pages. 81/2" x 11". Hardbound. The complete collection of Steve's articles from Home Shop Machinist and Machinist's Workshop. Entertaining and fact-filled text with hundreds of time saving tips and tricks. 55 interesting and informative topics cover nearly all aspects of the gunsmithing business from making a bench block to building a target rifle. Divided into two sections for easy reference: The Gunsmith Machinist and General Machin-



#926-000-002AS The Gunsmith Machinist, 6B34F58 . . \$ 39.99

## **(9)**

### **BILL WEBB'S RIFLE BARREL MAKING MACHINE**

Bill Webb. DVD (approx. 3 total hours) plus 36 page booklet by Guy Lautard show you how to build a machine to make high-quality barrels from steel blanks. Webb built his using his lathe, mill, and drill press plus parts, scrap, and surplus. You'll build the machine, piece by piece, and a barrel, step by step. Speeds, feeds, geometry, it's all here. DVD format.

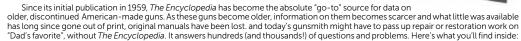
#542-000-001AS Barrel Making Machine, DVD, 2D94N99......\$ 94.99

## THE ENCYCLOPEDIA OF MODERN FIREARMS Parts & Assembly, Vol. I

- 1066 Pages, 81/2" x 11"

--By Bob Brownell

- OVER 1,600 EXPLODED VIEW Photos, Blueprints, Sketches, Schematic Drawings, Cutaway Photos And Drawings.
- NOT THE WORK OF ONE MAN Or A Dozen, But That Of The Finest Technicians Of The Entire Industry.



- Department of the Army Technical Manuals for common guns that were used by the Military and civilians alike.
- Manufacturers' gun instructions and assembly/disassembly instructions, many no longer available or never publicly released
- Exploded view parts schematics and lists
- Where available, illustrations that depict the working parts.
- Complete parts lists (tho' parts are now only available from specialty sources).
- Detailed measurements and data on the thousands of pins, screws, and helical springs shown in all the parts lists.
- So many customers have told us after getting their copy: "It paid for itself the first day I owned it just in time saved alone." 💻

#108-002-001AS	Encyclopedia, Book Bound, heavy Buckram cover. Best quality paper, 8K62D52\$	69.99
#108-002-100AS	Encyclopedia, Loose Leaf, 3-ring Punched, NO BINDER, 8K51A99	57.99
#263-250-000AS	Data Ring Binder, 8K16M87	17.99

#### 2nd Edition BUILDING DOUBLE RIFLES **ON SHOTGUN ACTIONS**



W. Ellis Brown, 206 pages, 81/2" x 11", Hardcover. Over 250 photographs and illustrations. Well illustrated, easy-to-follow step-by-step instructions guide you through the process of building a custom double rifle on a shotgun action and avoid the expense of a British double rifle. From defining the scope of the project to fitting the barrel to the action, proofing, regulating and finishing, Brown shows you the closely guarded secrets of building high quality double

rifles, which are not beyond the skills of a good craftsmen. #100-003-755AS Building Dbl Rifles On Shotgun Actions, 6A54J99..... \$ 54.99

THE COMPLETE ILLUSTRATED GUIDE

TO PRECISION RIFLE BARREL FITTING

crowning, bolt-facing, plus the proper use and care of reamers. New

Fitting, 4K31Q52.....\$ 33.99

John L. Hinnant. 81/2" x 11". Revised third edi-

tion 304 pages. Self-covered. Not fancy but a

very well illustrated, well written, in-depth analy-

sis that provides both the advanced and begin-

ning student a complete and informative shop

manual. Covers literally every aspect of turning,

chambering and fitting barrels on bolt action

rifles including correct machine lathe setup, tool

making and sharpening, threading, chambering,

section devotes 39 pages to action blueprinting. #404-100-000AS Illustrated Guide To Rifle Barrel

### **JERRY MICULEK PRACTICAL RIFLE**

Shoot Smarter, Better, Faster

3 DVDs. 2 hours 17 minutes. Widescreen. Learn how to shoot your AR-15 smarter, better, and faster from one of the world's fastest, most knowledgeable, and "winningest" shooters, Jerry Miculek. Jerry's achievements include three-time Masters International Long Gun Champion, five world records, winner of 28 multi-gun championships, and 85 national and international handgun titles. He provides over two hours

of expert instruction that covers everything about shooting the AR-15, from how to set up your rifle like his, to the stance, grip, and trigger technique used by the pros. Plus, he'll take you through plenty of basic and advanced drills that'll improve your shooting. Learn how to reload and clear malfunctions quickly, move and acquire targets faster, engage multiple and moving targets, and shoot from behind cover and in different positions. Produced entirely at Brownells studios in partnership with Bang Inc., this three-DVD set is broken down into short, easy-to-follow segments, and features innovative camera angles, slow-motion footage, and animated illustrations so you can fully comprehend Jerry's winning techniques. Fast paced, entertaining and educational, the format is designed to be instructionally sound and logical. A must-have for the serious AR shooter, hunter, and competitor.

### #100-004-974AS Practical Rifle 3-DVD Set, 2K19B82 ... \$ 29.99

YOU CAN SHOP ONLINE TOO! www.brownells.com **NEW PRODUCTS ADDED DAILY** 

order on the web

brownells.com



# LEEROY WISNER'S HANDBOOK OF HARD-TO-FIND GUN PARTS DRAWINGS



Deluxe Edition Shown

#### Over 2901 Dimensioned Drawings Covering 147 GUNS From 36 Manufacturers

You know, it doesn't seem possible that you'd ever be called upon to make even one firing pin spring guide for something like a 1909 Bayard, but if you don't make a drawing of that first one, it's virtually guaranteed that another one will

come in - and if you'd just made that sketch, you'd have a place to start from for the second one. Well, LeeRoy's been doing just that. For more than thirty years, he's been making drawings of many of the internal parts in the guns that came across his bench. These parts aren't on the factory's shelf, or anyone else's for that matter; the only place you'll find them is in this tremendous volume. And, you don't have to put in thirty years fixing guns and making drawings before you can start making parts, and profits, LeeRoy's done all that for you. All you have to do is buy The Handbook... and start with the drawings LeeRoy provides you!

This is truly one of the most useful tools you'll ever buy for your shop. To help you put the book to work, there are two special chapters. Chapter One gives you a good, solid, basic course in steel selection and heat treating, complete with how-to instructions. Chapter Two covers, step-by-step, making a part using one of the drawings, with photos showing the part at various stages of construction.

As an added bonus, The Handbook... helps you take advantage of those bargain boxes of assorted parts you find at gun shows or sales. A little time spent flipping pages with a part in-hand can put a name on some of that unidentified "junk", and turn it into real dollars for you.

The drawings are printed on heavy, 60 lb., 8" x 11" stock to make them very durable. And, the pages are punched with oversize holes to make it easy to turn them, without tearing.

This is a working book and is furnished loose-leaf. That lets you take out just the page you need for the part you're building, instead of lugging the whole book around the shop. And, LeeRoy is going to keep on making drawings. As he does, we'll make sets of these Updates available periodically; you'll be able to add the new pages to The Handbook... precisely where they belong.

The Deluxe Edition - has all the information, 488 pages worth!, in a heavy-duty, solid vinyl, three D-ring binder that will stand up to years of use, plus the solvents and oils commonly found in the gun shop. The title is printed on the binder's front cover and spine in gold ink for a very classy look.

#108-015-000AS Wisner Deluxe Edition, 8K55P23 .... \$ 59.99

<u>Page-Pak Edition</u> - We're offering this since we know that some of you may already have a collection of 3-ring binders lying around. You get all 488 pages of valuable information, the divider tabs, and the reinforced end sheets; what's missing is the Deluxe, Dring binder.

#108-015-100AS Wisner Page-Pak Edition, 8K42P32.. \$ 49.99

### **BROWNELLS** Gift Cards & eGift Cards

When you don't know which of our many unique items to give, give a Brownells Gift Card or eGift Card. Call or order online to take advantage of the many delivery options. You'll be giving exactly what your favorite gun "tinkerer" wants.



#080-000-816AS Brownells Gift Card, 4500KGE. \$

#080-000-818AS Brownells E-Mail Gift \$ YOUR CHO

Call or Order at brownells.com

### BROWNELLS TORX HEAD SCOPE RING & BASE SCREW KIT



STOCK #

#080-924-643AS

240 TORX Screws To Fit Popular Rings & Bases; Includes T-10 & T-15 Heads

ATORX head lets you set a screw down tight without the bit slipping and damaging the screw slot. They give your work a clean, finished ap-

pearance. We've included T-10 and T-15 TORX sizes for use in different applications. T-10 gives you plenty of additional wall thickness where the head joins the shank; T-15 has a large socket that accepts the same driver supplied with many popular brands of rings and bases.

You get an economically priced assortment of 240 screws, all made right here in the USA. 1 dozen each of 20 different screws; 11 Fillister Head and 9 Weaver Oval Head styles in 3 thread sizes and 4 lengths, all in a sturdy, compartmented box. For those special jobs we have included a hardened steel, Checker/Shortener Jig that makes grinding screws to just the right length, fast and easy. See SPECS: U.S.-made, quality screws, with the same head/shape specs as the Slotted Sight Base Screws. T-10, T-15 TORX socket. Blued. Kit includes: (1) T-10 and (1) T-15 TORX wrench, 240 screws, compartmented kit box, Tweezers, Checker/Shortener Jig and Application Chart showing bases/rings/ribs/etc., that the screws fit. Refills sold 12 per pak. Screw Lengths: '\tau': '\s' (6.36mm), '\s' (9.5mm), '\s' (12.7mm), '\s' (14.28mm). Screw Sizes: 6-40, 6-48, 8-40 tpi.

#080-924-000AS	Brownells TORX Scope Screw Kit, 8K48M88\$6	3.99
	Screw Checker/Shortening Jig, 8K7H05	8.99

#### KIT CONTAINS 12 EACH OF THE FOLLOWING SIZES/STYLES

FITS

**TORX-T-10 FILLISTER HEAD** 

Weaver Rings, Burris Rings

	(alter head)			
#080-924-642AS	Handgun Ribs	6-40 x <sup>1</sup> / <sub>2</sub> " x FH		
#080-924-684AS	Redfield/Leupold Base 6-48 x 1/4" x FH			
#080-924-683AS	Redfield Base/Ring 6-48 x <sup>3</sup> / <sub>8</sub> " x FH			
#080-924-689AS	Redfield Ring/Base, Leupold base	6-48 x <sup>9</sup> / <sub>16</sub> " x FH		
	(alter head)			
#080-924-844AS	Redfield Base	8-40 x 1/4" x FH		
#080-924-843AS	Redfield Ring/Base, Leupold base	8-40 x <sup>3</sup> / <sub>8</sub> " x FH		
	(alter head)			
#080-924-841AS	Redfield Base	8-40 x 1/2" x FH		
	TORX - T-15 FILLISTER HEAD			
#080-924-845AS	Redfield Base	8-40 x 1/4" x FH		
#080-924-846AS	Redfield Ring/Base, Leupold base	8-40 x <sup>3</sup> / <sub>8</sub> " x FH		
	(alter head)			
#080-924-847AS	Redfield Base	8-40 x <sup>1</sup> / <sub>2</sub> " x FH		
TO	RX - T-10 WEAVER OVAL HEA	D		
#080-924-464AS	Ruger and Sako Rings	6-40 x 1/4" x WH		
#080-924-364AS	Miscellaneous	6-40 x 3/8" x WH		
#080-924-468AS	Weaver Base	6-48 x 1/4" x WH		
#080-924-368AS	Weaver Base	6-48 x <sup>3</sup> / <sub>8</sub> " x WH		
#080-924-484AS	Weaver Base	8-40 x 1/4" x WH		
#080-924-284AS	Weaver Base	8-40 x 1/2" x WH		
то	RX - T-15 WEAVER OVAL HEA	VD.		
#080-924-485AS	Weaver Base	8-40 x 1/4" x WH		
#080-924-486AS	Weaver Base	8-40 x <sup>3</sup> / <sub>8</sub> " x WH		
#080-924-487AS	Weaver Base	8-40 x 1/2" x WH		
- Advise # - TORX Screw Refill Pak, 8K2C69 \$ 5.99				

## BROWNELLS SIGHT BASE SCREW KIT



Slotted-Head Screws For Any & All Scope & Sight Mounting Jobs

This Kit has been extremely popular with our customers for many years. The gunsmiths and dealers who do any type of sight work have found they do not like to be without it. The slotted-head screws included in the kit cover at least 99% of all scope and iron sight mounting requirements.

The Screw Kit is packed in a plastic box and contains 12 each of the most popular 18 screw sizes needed when working with scopes or sights. It also has a pair of chrome-plated tweezers with flat jaws for easily picking up the right screw and our handy, Checker/Shortener Jig that makes grinding screws to the right length fast and easy.

The screws are made of high strength, forged tool steel, feature stoted-heads and are tempered and blued to rigid specifications. We suggest that should a screw need to be cut and fitted, it should be treated with rust-prohibitive OXPHO-BLUE™ before it is used to give it a highly rust-resistant, tough, blue coat to make your job look and wear better.

The kit is available to you at a very substantial savings over the cost of buying the screws singly. It is an opportunity to have just the right, hard-to-find sight base screw when you need it, for only a minimal cost; an advantage that will pay for itself time after time in repair or installation jobs.

SPECS: 216 slotted screws. Refills sold 12 per Pak. Metric equivalents for screw lengths: \*\frac{1}{2}s' (4.0mm), \*\frac{1}{2}s' (4.8mm), \*\frac{1}{2}s' (6.3mm), \*\frac{1}{2}s' (7.9mm), \*\frac{1}{2}s' (1.1mm), \*\frac{1}{2}s' (1.27mm), \*\frac{1}{2

#080-535-000AS Sight Base Screw Kit, 8K44M10..... \$ 52.99

#### **SIGHT BASE REFILL PAKS**

FILLISTER HEAD		KIT CONTAINS:		
STOCK #	SIZE	12 each of sizes shown in Refill Pak Ch		
#080-535-643AS	6-48 x <sup>3</sup> / <sub>16</sub> "			
#080-535-644AS	6-48 x 1/4"	WEAVER	OVAL	
#080-535-645AS	6-48 x 5/16"	STOCK #	SIZE	
#080-535-648AS	6-48 x <sup>3</sup> / <sub>8</sub> "	#080-535-065AS	6-48 x 5/32"	
#080-535-647AS	6-48 x <sup>7</sup> / <sub>16</sub> "	#080-535-063AS	6-48 x <sup>3</sup> / <sub>16</sub> "	
#080-535-642AS	6-48 x 1/2"	#080-535-064AS	6-48 x 1/4"	
#080-535-844AS	8-40 x 1/4"	#080-535-062AS	6-48 x 1/2"	
#080-535-848AS	8-40 x <sup>3</sup> / <sub>8</sub> "	#080-535-843AS	8-40 x 1/4"	
#080-535-842AS	8-40 x 1/2"	#080-535-850AS	8-40 x 1/2"	

#### — Advise # — Sight Base Screw Refill Pak (except Plug), 8K4J12.....\$8.9

#### PLUG SCREWS

STOCK #	SIZE	FINISH	QTY
#080-533-648AS	6-48	Blue	1 Dz.
#080-533-840AS	8-40	Blue	1 Dz.
#080-533-132AS	10-32	Blue	1 Dz.

### BROWNELLS STAINLESS STEEL SIGHT BASE SCREWS



#6 & #8 Slotted Head Screws For Ribs, Rings & Bases

Two dozen each of six styles/sizes in a plastic bench box. Full spec. card. ¹/² long, trim to fit as needed. 18-8 stainless steel. Slotted head. ■

SPECS: Refills sold 24 per Pak.

STK# FILLISTER HEAD	STK# WEAVER OVAL	SIZE
#080-049-640AS	#080-049-064AS	6-40 x 1/2"
#080-049-648AS	#080-049-068AS	6-48 x 1/2"
#080-049-840AS	#080-049-084AS	8-40 x 1/2"

— Advise # —	SS Screw Refill Pak, 8K8H9	6	. \$ 11.99
#000-040-000	AC CC Ciabt Dasa Carour Vit	0V20CE7	¢ 42 00

### **BROWNELLS PLUG SCREW KIT**

Plug Most Any Sight Or Scope Mount Hole On Blued &





ment of positive stop and standard plug screws in the two most

#080-533-840AS 1 Dz.

#080-533-540AS 1 Dz. SS

popular sizes. Plug screws are a real time saver around the shop. Fast and easy way to fill holes on barrels and firearm receivers. Can be ground flush and blued or polished, and most times it will be tough to tell if a hole was ever there. Positive stop screws have a rounded top that blends right in with most barrel contours without grinding. Kit also includes pair of chromeplated, flat jaw tweezers to easily pick up the right screw, and our handy Checker/Shortener Jig makes grinding screws to the right length fast and easy.

ŠPECS: Available in blue and stainless steel (S/S). Klt contains 1 dozen S/S, 6-48 plug screws; 1 dozen S/S, 6-48 positive stop, plug screws; 2 dz. blue, 6-48, plug screws; 1 dz. blue, 6-49 positive stop, plug screws; 1 dz. blue, 6-40 plug screws (black oxide 416 stainless steel); 1 dz. blue, 8-40 plug screws; 1 dz. blue, 8-40 positive stop, plug screws; 1 dz. S/S, 8-40 positive stop, plug screws packaged in a divided bench box. Refill paks contain 1 dz. screws per size.

#080-533-640AS 1 Dz. 6-40 Plug Screws, 8K8F34..... \$ 18.99

<b>© 080-716-000AS</b> Plug Screw Kit, 8K99B99				158.99		
						- 8 DZ OR
STOCK #	QTY	FINISH	SIZE	PRICE I	PER DZ.	MORE -
	POSIT	VE STOP	REFIL	L PAKS		
#080-716-648AS	1 Dz.	Blue	6-48	8K14Q91	\$ 21.99	\$ 9.98
#080-716-961AS	1 Dz.	S/S	6-48	8K12Q63	\$ 19.99	\$ 11.54
#080-716-840AS	1 Dz.	Blue	8-40	8K12A50	\$ 19.99	\$ 9.98
#080-716-640AS	1 Dz.	SS	8-40	8K12A38	\$ 19.99	\$ 11.54
#080-533-648AS	1 Dz.	Blue	6-48	8K3K76	\$ 8.99	\$ 4.66
	PLUG	SCREW	REFILL	PAKS		
#080-533-961AS	1 Dz.	S/S	6-48	8K5Q79	\$ 13.99	\$ 6.98

- Advise # - Sight Base Plug Screw Refill Pak, 8K3K76 . . \$ 8.99

Blue 8-40 8K4B31 \$ 8.99 \$ 4.66

8-40 8K8Q05 \$ 15.99 \$ 8.05

## — **BROWNELLS** — HEX PLUG SCREWS

Keep Dirt & Crud Out Of Unused Screw Holes

Steel, hex-head screws fill the empty sight and scope mounting holes on your rifle or pistol to give a clean, finished look.  $6-48 \times 1/6^{\circ}$  or  $8-40 \times .130^{\circ}$  screws

feature a hex-head opening to match other screws on your firearm. Sold in paks of a dozen. SPECS: Steel, blued. 6-48 x 1/s\* or 8-40 x .130\*.

STOCK #	SIZE	PRICE PER DZ.	8 DZ. OR MORE EA.
#080-534-001AS	6-48 x <sup>1</sup> / <sub>8</sub> "	8K4C38 \$ 9.99	\$ 4.66
#080-534-002AS	8-40 x .130"	8K7F65 <b>\$ 16.99</b>	\$ 8.96

SIZE

6-40 x 3/8" x FH